

Features

Relays for automatic control of lighting according to the ambient light level Integral light sensor

For pole or wall mounting

10.32 - 2 NO 16A output contacts 10.41 - 1 NO 16A output contact

- Double pole Live and Neutral switching possible with the 10.32
- Sensitivity adjustment from 1 to 80 lux
- Cadmium free contact material
- Cadmium free light sensor (IC photo diode)
- Electronic circuit transformer isolated
- Patent pending for the innovative principle of "light feedback compensation". Compatible with slow starting gas discharge lamps (up to 10 minutes)
- For the first 3 working cycles the delay time (On and Off) is reduced to zero in order to aid installation
- Available for supply 230 and 120 V AC (50/60 Hz)

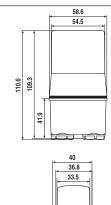


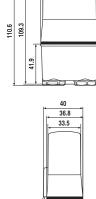


• Double output - 2 NO 16A for Live and Neutral switching



• Single output - 1 NO 16A for Live switching





Contact specification						
Contact configuration	2 NO (D	PST-NO)	1 NO (SPST-NO)			
Rated current/Maximum p	16/30 (120 A - 5 ms)	16/30 (120 A - 5 m			
Rated voltage/Maximum sv	120/—	230/—	120/—	230/—		
Rated load AC1	VA	1,900	3,700	1,900	3,700	
Rated load AC15 VA		400	<i>7</i> 50	400	750	
Rated current AC5a	A	_	5	_	5	
Nominal lamp rating:	incandescent W	1,200	2,300	1,000	2,000	
compens	sated fluorescent W	450	850	400	750	
uncompens	sated fluorescent W	500	1,000	500	1,000	
	halogen W	1,200	2,300	1,000	2,000	
Minimum switching load mW (V/mA)		1,000 (10/10)		1,000 (10/10)		
Standard contact material		AgSnO ₂		AgSnO ₂		
Supply specification						
Nominal voltage (U_N)	V AC (50/60 Hz)	120	230	120	230	
	V DC	_		_		
Rated power AC/DC	ated power AC/DC VA (50 Hz)/W		2/—		2/—	
Operating range	AC (50 Hz)	(0.81.1)U _N		(0.81.1)U _N		
DC		_		_		
Technical data						
Electrical life at rated load	100 · 10³		100 · 10³			
Threshold setting lx		180		180		
Preset threshold Ix		10		10		
Delay time: switching ON,	15/30		15/30			
Ambient temperature rang	-30+70		-30+70			
Protection category	IP :	54	IP	54		
Approvals (according to ty	(€ €	@ \(\rightarrow			



Features

Relays for automatic control of lighting according to the ambient light level Integral light sensor

For pole or wall mounting

10.42 - Two independent 16A outputs with individual lux setting

10.51 - Miniature single 12A NO output

10.61 - Mounting on street light body

- Sensitivity adjustment from 1 to 80 lux
- Fixed sensivity 10 lux (± 20%) (10.61 type)
- Cadmium free contact material
- Cadmium free light sensor (IC photo diode)
- Electronic circuit transformer isolated (10.42 type)
- Patent pending for the innovative principle of "light feedback compensation" (10.51 type)
- For the first 3 working cycles the delay time (On and Off) is reduced to zero in order to aid installation
- Available for supply 230 and 120 V AC (50/60 Hz)
- Prewired with silicone wire, 500 mm length (10.61 type)

10.42

• Two independent outputs - 2 NO 16A

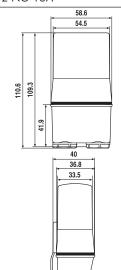


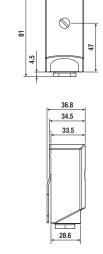
• Single output - 1 NO 12A

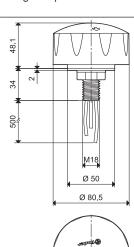




• Single output - 1 NO 16 A





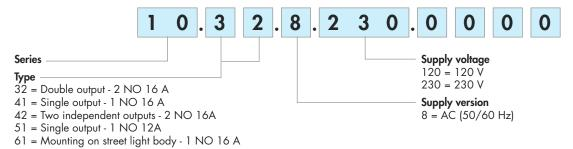


						·
Contact specification						
Contact configuration		2 NO (DPST-NO)		1 NO (SPST-NO)		1 NO (SPST-NO)
Rated current/Maximum peak current A		16/30 (120 A – 5 ms)		12/25 (80 A – 5 ms)		16 / 30 (120 A – 5 ms)
Rated voltage/Maximum sw	vitching voltage V AC	120/—	230/—	120/—	230/—	230/—
Rated load AC1	VA	1,900	3,700	1,400	2,760	3,700
Rated load AC15	VA	400	750	300	600	750
Rated current AC5a	А	_	5	_	_	5
Nominal lamp rating:	incandescent W	1,000	2,000	600	1,200	2,000
compens	ated fluorescent W	400	750	200	400	750
uncompens	ated fluorescent W	500	1,000	300	600	1,000
	halogen W	1,000	2,000	600	1,200	2,000
Minimum switching load	mW (V/mA)	1,000 (10/10)		1,000 (10/10)		1,000 (10/10)
Standard contact material		AgSnO ₂		AgSnO ₂		AgSnO ₂
Supply specification						
Nominal voltage (U_N)	V AC (50/60 Hz)	120	230	120	230	230
	V DC		_		_	_
Rated power AC/DC	VA (50 Hz)/W	2/-		1.5/—		2.5/—
Operating range	AC (50 Hz)	(0.81.1)U _N		(0.81.1)U _N		(0.81.1)U _N
	DC	_		_		_
Technical data						
Electrical life at rated load in AC1 cycles		100 · 10³		100 · 10³		100 · 10³
Threshold setting	lx	180		180		10
Preset threshold	lx	10		10		10
Delay time: switching ON/OFF s		15/30		15/30		15/30
Ambient temperature range °C		-30+70		-30+70		-30+70
Protection category		IP 54		IP 54		IP 54
Approvals (according to type)			(E @ -	(b)		C€



Ordering information

Example: 10 series light dependent relay, 2 NO (DPST-NO) 16 A contact, screw terminal connections, 230 V AC supply.



Technical data

Insulation		10.32 / 41 / 42		10.51		10.61
Dielectric strength between open co	ntacts V AC	AC 1,000		1,000		1,000
Conducted disturbance immunity						
Surge (1.2/50 μ s) on L and N (differential mode) kV		4		4		6
Other data						
Cable grip	\emptyset mm	(8.912)		(7.59)		_
Screw torque	Nm	0.8		0.8		_
Max. wire size		solid cable	stranded cable	solid cable	stranded cable	_
	mm^2	1x6 / 2x4	1x6 / 2x2.5	1x6 / 2x4	1x4 / 2x2.5	_
	AWG	1x10 / 2x12	1x10 / 2x14	1x10 / 2x12	1x12 / 2x14	_
Output wires						
Material		_		_		Silicone rubber UV resistant
Size	mm^2	_		_		1.5
Length	mm	_		_		500, ends-ferruled
Rated insulation voltage	kV	_		_		0.6 / 1
Max temperature	°C	_		_		120

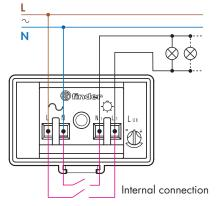
Functions

LED*	10.32 / 10	.41 / 10.42	.51	
	Supply voltage	NO output contact	Supply voltage	NO output contact
	OFF	Open	OFF or ON	Open
	ON	Open	ON	Closed
шшш	ON	Open (Timing in Progress)	ON	Open (Timing in Progress)
	ON	Closed	_	_

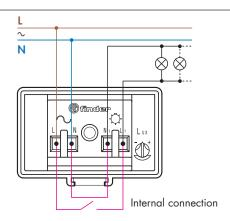
The LED is located under the terminal cover, close to the Lux adjustment knob. It indicates the contact status and assists in the test and setting of the correct light threshold level.



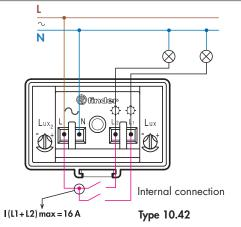
Wiring diagrams

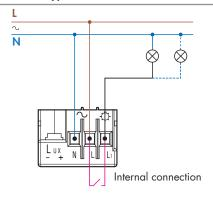


Type 10.32

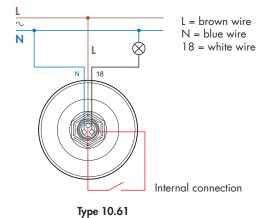


Type 10.41





Туре 10.51



,



Advantage of the "light feedback compensation" principle

Type 10.32, 10.41 and 10.51 Light dependent relay where Traditional light dependent the lighting being controlled relay where the lighting being light dependent relay with does not influence the light controlled influences the light "light feedback compensation" level seen by the light sensor level seen by the light sensor recalculated **OFF** threshold set threshold set threshold set threshold Correct functioning - provided Incorrect functioning where the The innovative principle of "light the sensor can be shielded lamps cycle between On and feedback compensation" avoids from the effects of the Off, because their effect is the annoying and damaging controlled lighting switching being detected by the light sensor effects of the lamps repeatedly On and Off "hunting" between On and Off, due to poor installation

Ambient light level as measured by the light dependent relay's integral light sensor.

Ambient light + controlled light level as measured by the light dependent relay's integral light sensor.

Notes

- 1. It is good practice to try to achieve a correct installation where the light emitted from the lamp(s) does not influence the light level seen by the sensor, although the "light feedback compensation" principle will help when this is not fully achievable. In this case it should be appreciated that the "light feedback compensation" principle may delay slightly the time of Switch Off beyond the ideal.
- 2. The compensation principle is not effective where the combined effect of the ambient light and the controlled lighting exceeds 120 lux.
- 3. The 10.32 and 10.41 types are compatible with gas discharge lamps that attain full output within 10 minutes, since the electronic circuit monitors lamps' light output over a 10 minutes period to achieve a true assessment of its contribution to the overall lighting level.